


Background Suppression Sensor - SA1E

- Features Background suppression (BGS) detects targeted objects only
 - Sensing range can be setup to ignore the background
 - Maximum sensing range for target object is 20 to 200 mm
 - Two connection styles: 2 meter cable or M8 connector
 - NPN output, PNP output, light ON, and dark ON are available
 - Red LED is used for easy optical adjustment
 - UL/c-UL Listed (File No. E222927)
 - CE marked



CE

US LISTED

Part Numbers

Consing Mat	had	Consing Dance	Connection	Cable	Operation	Part N	umber
Sensing Met	nou	Sensing Range	Connection	Length	Mode	NPN Output	PNP Output
			Cable	2m*	Light ON	SA1E-BN1-2M	SA1E-BP1-2M
Background Suppression Red LED		40 to 200 mm Adjustable Sensing Range	Capie	2111**	Dark ON	SA1E-BN2-2M	SA1E-BP2-2M
w/Sensing Range Adjustment			M8	2m or 5m	Light ON	SA1E-BN1C	SA1E-BP1C
· , · · · · ·			Connector	(purchase separately)	Dark ON	SA1E-BN2C	SA1E-BP2C

*Other cable lengths available. Contact IDEC for more information.

Specifications

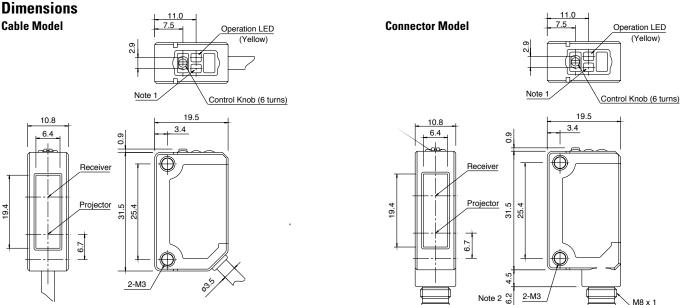
opcomoution	5				
Power Voltage		12 to 24V DC (operating range: 10 to 30V DC) (with reverse-polarity protection)			
Power Consumption		30 mA			
Sensing Range		20 mm to the selected distance (200 mm maximum) (using 200 x 200 mm white mat paper)			
Detectable Object		Opaque			
Hysteresis		20% maximum			
Response Time		1 ms maximum			
Sensing Range Adj	ustment	6-turn control knob			
Light Source Element		Red LED			
Operation Mode		Light ON/Dark ON			
Control Output		NPN open collector or PNP open collector, 30V DC, 100 mA maximum Voltage drop: 1.2V maximum, With short-circuit protection			
LED Indicator		Operation LED: Yellow (stable LED is not provided)			
Interference Prevention		Two units can be mounted in close proximity.			
Degree of Protection		IP67 (IEC60529)			
Extraneous Light Immunity		Sunlight: 10,000 lux maximum, Incandescent lamp: 3,000 lux maximum (at receiver)			
Operating Temperature		–25 to +55°C (no freezing)			
Operating Humidity		35 to 85% RH (no condensation)			
Storage Temperature		-40 to +70°C (no freezing)			
Insulation Resistan	ce	Between live part and mounting bracket: 20 $M\Omega$ maximum (500V DC megger)			
Dielectric Strength		Between live part and mounting bracket: 1000V AC, 50/60 Hz, 1 minute			
Vibration Resistance		Damage limits: 10 to 55 Hz, Amplitude 0.75 mm, 20 cycles in each of 3 axes			
Shock Resistance		Damage limits: 500 m/s² (50G), 10 shocks in each of 3 axes			
Material		Housing: PC/PBT, Lens: PC, Indicator cover: PC			
Weight (approx.)	Cable Type	55g (cable length 2m)			
	Connector Type	20g			
Connection	Cable Type	ø3.5 mm, 3-core, 0.2 mm², vinyl cabtyre cable			
Method	Connector Type	M8 connector (4-pin)			

Accessories (Optional)

Mounting Brackets						
Item		Part Number	Package Quantity			
Mounting Bracket	Vertical Mounting	SA9Z-K01	1			
	Horizontal Mounting	SA9Z-K02				

 Two mounting screws (M3 x 12 mm sems screw) are attached to the SA9Z-K01 and SA9Z-K02.

• The SA9Z-K02 cannot be used with the connector type.



Number of

Core Wires

4

Connector Cable (for M8 connector type)

Type & Length

Straight, 2m Straight, 5m

Right angle, 2m

Right angle, 5m

Part

Number

SA9Z-CM8K-4S2

SA9Z-CM8K-4S5

SA9Z-CM8K-4L2*

SA9Z-CM8K-4L5*

Package

Quantity

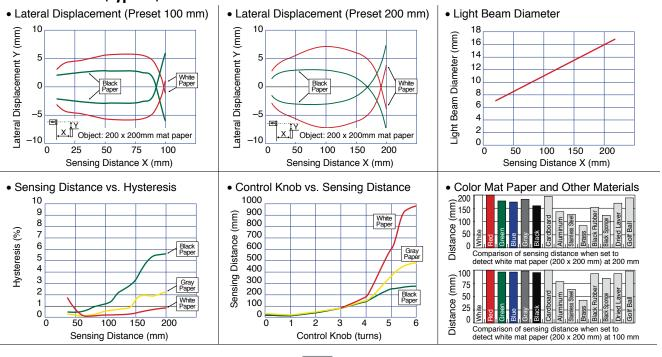
1

 Note 1:
 Stable LED is not provided on the background suppression type.

 Note 2:
 The connector length is 18 mm when a right-angle connector cable (SA9Z-CM8K-4L*) is attached.

All dimensions in mm.

Characteristics (Typical)



EC